EE 477 Digital Signal Processing

3 Frequency Spectrum

Sums of Sinusoids

- We have seen that adding two sinusoids with the same frequency results in another sinusoid with the same frequency.
- Consider adding sinusoids with different frequencies:

$$x(t) = A_0 + \sum_{k=1}^{N} A_k \cos(2\pi f_k t + \phi_k)$$

Sum in Phasor Form

Can also express sum as:

$$x(t) = A_0 + \sum_{k=1}^{N} \Re e \left\{ A_k e^{j\phi_k} e^{j2\pi f_k t} \right\}$$

$$phasor X_k$$

Or via Euler:

$$x(t) = X_0 + \sum_{k=1}^{N} \left\{ \frac{X_k}{2} e^{j2\pi f_k t} + \frac{X_k^*}{2} e^{-j2\pi f_k t} \right\}$$

Positive and Negative Freqs

• Interpret sinusoidal sum as two-sided, with pairs of rotating phasors, one positive frequency f_k and one negative frequency $-f_k$

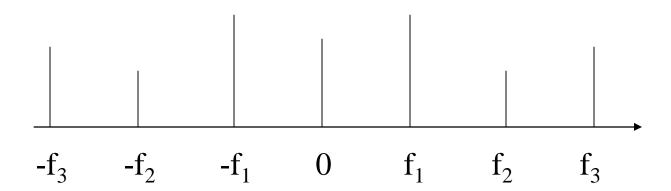
$$\frac{X_k}{2}e^{j2\pi f_k t}$$
 rotates counter clockwise

$$\frac{X_k^*}{2}e^{-j2\pi f_k t}$$
 rotates clockwise

Frequency Domain Representation

 Represent x(t) in frequency domain using mag&phase @ f:

$$(X_0,0), (\frac{1}{2}X_1,f_1), (\frac{1}{2}X_1^*,-f_1), (\frac{1}{2}X_2,f_2), (\frac{1}{2}X_2^*,-f_2),...$$



Products of Sinusoids

 The sum of two sinusoids contains only those two sinusoidal frequencies. What about multiplying two sinusoids?

$$x(t) = \cos(\omega_{0}t)\cos(\omega_{1}t)$$

$$= \left(\frac{e^{j\omega_{0}t} + e^{-j\omega_{0}t}}{2}\right)\left(\frac{e^{j\omega_{1}t} + e^{-j\omega_{1}t}}{2}\right)$$

$$= \left(\frac{e^{j(\omega_{0}+\omega_{1})t} + e^{-j(\omega_{0}+\omega_{1})t} + e^{j(\omega_{0}-\omega_{1})t} + e^{-j(\omega_{0}-\omega_{1})t}}{4}\right)$$

$$= \left(\frac{e^{j(\omega_{0}+\omega_{1})t} + e^{-j(\omega_{0}+\omega_{1})t}}{4}\right) + \left(\frac{e^{j(\omega_{0}-\omega_{1})t} + e^{-j(\omega_{0}-\omega_{1})t}}{4}\right)$$

$$= \frac{1}{2}\cos(\omega_{0} + \omega_{1})t + \frac{1}{2}\cos(\omega_{0} - \omega_{1})t$$

Product (cont.)

- Note that the product can be expressed as frequency sum and frequency difference components.
- Or conversely, a pair of frequency components can be expressed as a product, as in amplitude modulation.

Periodic Waveforms

 Periodic complicated waveforms can be expressed as harmonic sums.

$$x(t) = A_0 + \sum_{k=1}^{N} A_k \cos(2\pi \cdot kf_0 \cdot t + \phi_k), \quad kf_0 = f_k$$

The period of the signal is T₀=1/f₀. This
is called the fundamental frequency or
fundamental period.

Fourier Analysis

 What if we have a periodic signal and we want to figure out the X_k values (magnitude and phase)?

$$X_k = \frac{2}{T_0} \int_0^{T_0} x(t)e^{-j2\pi kt/T_0} dt, \quad k = 1, 2, ...$$

$$X_0 = \frac{1}{T_0} \int_0^{T_0} x(t) dt$$

Fourier example: square

$x(t) = \begin{cases} 1, & 0 \le t < T_0 / 2 \\ 0, & T_0 / 2 \le t < T_0 \end{cases}$

$$X_k = \frac{2}{T_0} \int_0^{T_0/2} 1e^{-j2\pi kt/T_0} dt$$
; and for $k = 0$ $X_0 = \frac{1}{T_0} \int_0^{T_0/2} 1 dt = \frac{1}{2}$

$$=\frac{2}{T_0}\left(\frac{e^{-j2\pi kt/T_0}}{-j2\pi k/T_0}\right)_0^{T_0/2}$$

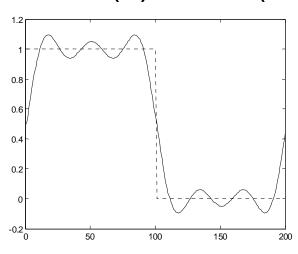
$$= \frac{e^{-j\pi k} - 1}{-j\pi k} = \frac{1 - e^{-j\pi k}}{j\pi k} = \begin{cases} 0, & k \text{ even} \\ \frac{2}{j\pi k}, & k \text{ odd} \end{cases}$$

Square wave (cont.)

Note: only odd harmonics are present

Note: harmonics decline as 1/k

• Note: phase from 1/j = -j implies $-\pi/2$, and $sin(\theta) = cos(\theta-\pi/2)$



Time-varying Amp and Freq

 What if we allow amplitude and frequency to vary as functions of time?

$$x(t) = A_0(t) + \sum_{k=1}^{N} A_k(t) \cos(\psi(t))$$

 The instantaneous frequency is the time derivative of the phase function ψ(t):

$$\omega_{i}(t) = \frac{d}{dt}\psi(t)$$

Time varying (cont.)

- Instantaneous frequency is the slope of the phase function
- Example: constant frequency

$$\omega_{i}(t) = \frac{d}{dt}(\omega_{0}t + \phi) = \omega_{0}$$

Example: linearly increasing frequency

$$\omega_i(t) = \frac{d}{dt} \left(\frac{a}{2} \omega_0 t^2 + \omega_0 t + \phi \right) = \omega_0 (1 + a \cdot t)$$

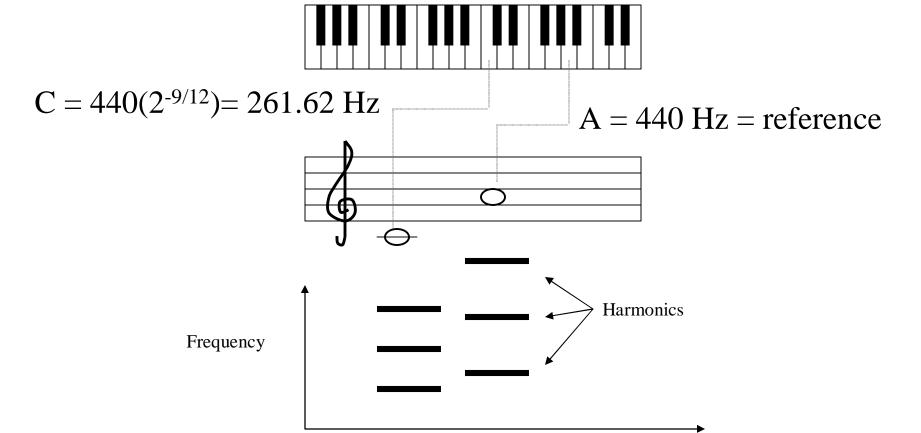
Time Varying (cont.)

- Since amplitude and frequency vary with time, we want to estimate shorttime spectrum.
- Concept: perform a series of Fourier "snap shots" for short segments of the signal
- This is known as a short-time Fourier transform, or a spectrogram

An aside: musical frequencies

- Music is often based on harmonic signals with nice "consonant" relationships
- Western music uses an octave (factor of 2) basis with a scale of 12 notes per octave.
- Modern music has an equal-tempered scale such that adjacent notes have the same frequency ratio: $r = 2^{1/12} = 1.059463$ (note m in the scale has $f_m = f_0 * 2^{m/12}$)

Musical Scale



EE 477 DSP Spring 2007 Maher

Time